THORNOVA





490-510 W

High efficiency bifacial single glass PERC module

TS-BW66



Bifacial technology allows for the harvesting of up to an additional 25% energy from the rear side of the module.



Excellent low irradiance performance.



Enhanced light trapping and optimized current collection contribute to the improvement of both module power output and reliability.



Industry leading lowest thermal coefficient of power.



Design optimized for lower operating current, resulting in minimized hot spot loss and improved temperature coefficient.



Certified to withstand: wind load (2400 Pa) and snow load (5400 Pa).



100% triple EL test enables remarkable reduction of module hidden crack rate.

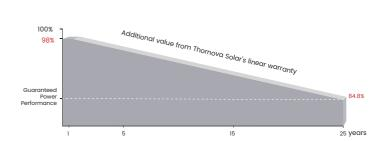
RE INSURANCE





 $^*\ {\tt Optional\ performance\ warranty\ insurance.}\ {\tt Please\ contact\ our\ local\ sales\ staff\ for\ more\ information.}$

LINEAR PERFORMANCE WARRANTY



15 years
Product quality & process guarantee

25 years Linear power guarantee **0.55**%

Annual degradation Over 25 years

COMPREHENSIVE CERTIFICATES





ISO 9001: Quality Management System

ISO 14001: Environmental Management System Standard

ISO 45001: International Occupational Health and Safety Assessment System Standard

* Different markets have different certification requirements. Also, the products are under rapid innovation Please confirm the certification status with regional sales representatives.

ELECTRIC CHARACTERISTICS



Model of modules	TS-BW66(490)		TS-BW66(495)		TS-BW66(500)		TS-BW66(505)		TS-BW66(510)	
	STC	NOCT								
Peak power - $P_{mp}(W)$	490	365	495	369	500	373	505	376	510	380
Open circuit voltage - V _{oc} (V)	45.25	42.71	45.34	42.80	45.43	42.88	45.54	42.99	45.61	43.05
Short circuit current - $I_{sc}(A)$	13.71	11.08	13.78	11.13	13.85	11.19	13.95	11.27	14.06	11.36
MPP voltage - $V_{mp}(V)$	37.27	34.89	37.34	34.96	37.41	35.02	37.53	35.13	37.62	35.22
MPP current - I _{mp} (A)	13.15	10.46	13.26	10.55	13.37	10.64	13.46	10.71	13.56	10.79
Module efficiency - η _m (%)	20.6		20.9		21.1		21.3		21.5	

STC (Standard Testing Conditions): Irradiance 1000W/m², Cell Temperature 25 °C , Spectra at AM1.5 NOCT (Nominal Operating Cell Temperature): Irradiance 800W/m², Ambient Temperature 20 °C , Spectra at AM1.5, Wind at 1m/s

ELECTRICAL CHARACTERISTICS WITH DIFFERENT POWER BIN (REFERENCE TO 13.5% IRRADIANCE RATIO)

Peak power - P _{mp} (W)	536	542	547	553	558
Open circuit voltage - V _{oc} (V)	45.25	45.34	45.43	45.54	45.63
Short circuit current - I _{sc} (A)	15.01	15.08	15.16	15.27	15.34
MPP voltage - V _{mp} (V)	37.27	37.34	37.41	37.53	37.6
MPP current - I_{mp} (A)	14.39	14.51	14.63	14.73	14.85
Irradiance ratio (rear/front)	13.5 %				

STRUCTURAL CHARACTERISTICS

Module dimension (L*W*H)	2094 x 1134 x 35 mm (82.44 x 44.65 x 1.38 inch)		
Weight	25.3 kg (55.78 lbs)		
Number of cells	132 cells		
Cell	PERC monocrystalline		
Glass	Tempered, 3.2 mm AR, High transmittance, Low iron		
Backsheet	Transparent white mesh backsheet		
Frame	Anodized aluminum alloy		
Junction box	IP68, 3 diodes		
Output wire	4.0 mm ²		
Wire length	300 mm / 1200 mm / Customized length		
Connector	MC4 - EVO2		
Packing specification	31 pcs/Pallet; 682 pcs/40'HQ		

OPERATING PARAMETERS

Power tolerance (W)	(0,+5)			
Maximum system voltage (V)	1500			
Maximum rated fuse current (A)	30			
Current operating temperature (°C)	-40~+85 °C			
Bifaciality	70±5%			

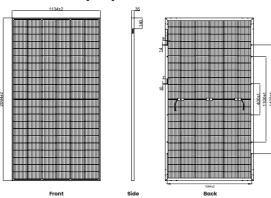
MECHANICAL LOADING

Front side maximum static loading (Pa)	5400
Rear side maximum static loading (Pa)	2400
Hailstone test (mm)	35

TEMPERATURE RATINGS

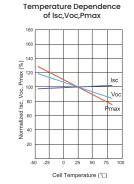
Temperature coefficient (P _{max})	-0.33 %/°C
Temperature coefficient (V _{oc})	-0.26 %/℃
Temperature coefficient (I _{sc})	+0.06 %/°C
Nominal operating cell temperature	45±2 ℃

MODULE DIMENSIONS (MM)



* The unmarked tolerance is ±1 mm Length shown in mm

Current-Voltage & Power-Voltage Curves (510W) 600 500 400 700 800 500 1000 Voltage (V)





Web: www.thornovasolar.com

E-mail: info@thornovasolar.com

* The parameters delineated within this datasheet, both technical and monetary, may exhibit variations contingent upon the region. Thornova Solar provides no warranty as to their absolute accuracy. Owing to our unceasing commitment to innovation, research, development, and product enhancement, Thornova Solar retains the discretion to amend any information encapsulated in this datasheet without any preceding notification. Clients are urged to procure the most recent iteration of this datasheet and incorporate it as an intrinsic component of the legally binding agreement ratified by both parties. The English rendition of this datashest serves purely as a point of reference. Should discrepancies arise between the English text and versions rendered in other languages, the stipulations of the English version shall take precedence.



